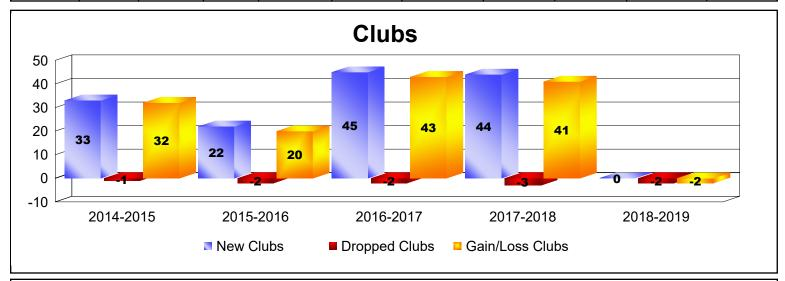
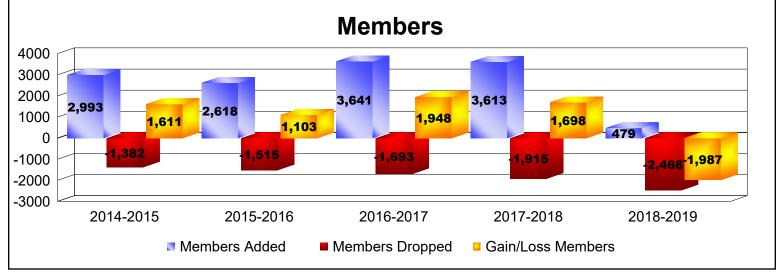
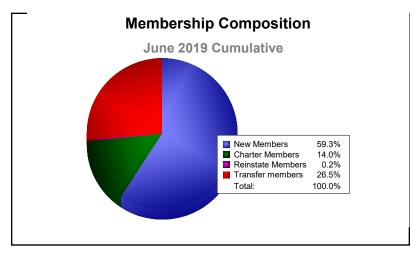
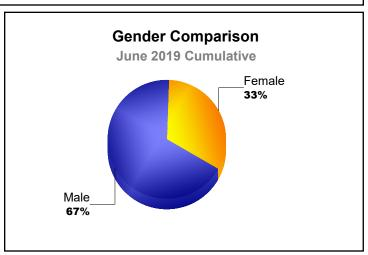
District 381 As of June 2019 Cumulative

| Year | New Clubs | Dropped Clubs | Gain/ Loss Clubs | New Members | Charter Members | Reinstate Members | Transfer Members | Total Member Added | Total Members Dropped | Gain/ Loss Members |
|-----------|--------------|------------------|------------------------|----------------|--------------------|----------------------|---------------------|--------------------------|-----------------------------|--------------------------|
| 2014-2015 | 33 | -1 | 32 | 1574 | 1248 | 46 | 125 | 2993 | -1382 | 1611 |
| 2015-2016 | 22 | -2 | 20 | 1752 | 810 | 10 | 46 | 2618 | -1515 | 1103 |
| 2016-2017 | 45 | -2 | 43 | 1770 | 1752 | 14 | 105 | 3641 | -1693 | 1948 |
| 2017-2018 | 44 | -3 | 41 | 1935 | 1586 | 22 | 70 | 3613 | -1915 | 1698 |
| 2018-2019 | 0 | -2 | -2 | 284 | 67 | 1 | 127 | 479 | -2466 | -1987 |
| Average | 29 | -2 | 27 | 1463 | 1093 | 19 | 95 | 2669 | -1794 | 875 |









MBR0065 Page 1 of 1 10/23/2019 1:29:21PM